



HRA Hub Platform Shopping Guide

Easily navigate HRA Hub with our helpful features, tools and tips, designed to empower you in your health plan shopping journey.

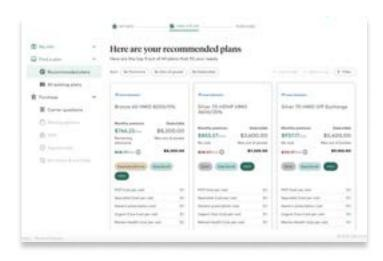
takecommandhealth.com

To get started <u>log in</u> to your Take Command HRA Hub portal and our platform will guide you through the steps! Be sure to enter accurate personal information for you & your family members, including preferred doctors, hospitals, and prescriptions to help us show you accurate and personalized plan options.

Explore our recommended plans to help make your decision easier

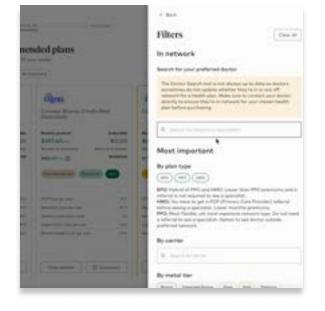
• We take the information you've provided to show you personalized plan recommendations that fit your needs and preferences.

NOTE: If you are eligible for Medicare you will be redirected to our specialized partner for shopping and return to HRA Hub to upload your proof of coverage.



Sort and filter to narrow down your search and target specific plan types

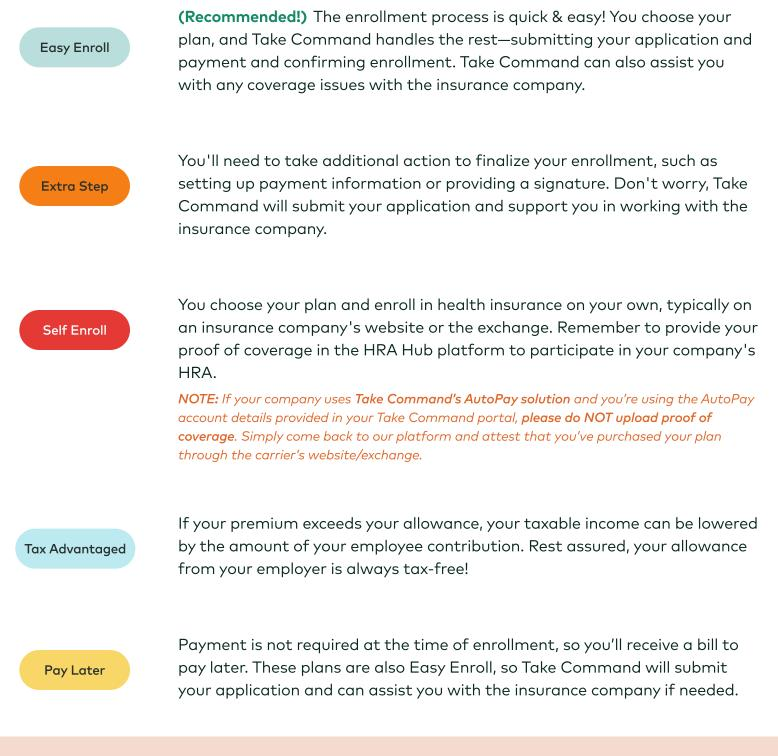
- Sort from low to high premium, deductible or max out of pocket amounts.
- Enter preferred doctors/providers to see which plans are in or out of network Remember to confirm in-network status directly with a doctor before enrolling since they can change which insurance plans they accept.
- Filter by:
 - Doctor (In or out of network)
 - Plan Type (HMO, EPO, PPO)
 - Carrier/Insurance Company Name
 - Metal Tier (Platinum, Gold, Silver, Bronze)
 - Health Savings Account Eligible (works with HSA accounts)
 - Enrollment Type (Easy-Enroll, Self-Enroll, Extra Step)





Look for tags on individual plans

 Plan tags that designate the enrollment type (Easy Enroll, Extra Step and Self Enroll specifically) are important tools in choosing a plan. We highly recommend Easy Enroll plans (with or without Extra Steps) as Take Command can support you with the insurance carrier in various ways from coverage verification to premium payment questions and more.





takecommandhealth.com

Compare plans with the side-by-side comparison feature to evaluate each plan comprehensively.

- Check the compare box on the different plans you want to compare (up to 4 plans).
- Click the "Compare" button at the bottom of the screen.
- Click the "View details" button to view important information like summary of benefits, explanation of costs, etc.

TIP: Review our <u>Health Insurance Terms 101</u> document.

				_	
	-	Anne and A	1000	1000	
	Land Land	N. Of Low Sciences (Street	ter de terter la companya de la comp	Anna Anna Anna Anna Anna Anna Anna Anna	
i fandere	And a second sec				
i forme	Anne States Million States Million States Million States Million States Million States	And the second s		n mari Andreas Richard Carlos and Andreas Salatin (marine Richard Carlos Richard (marine) Richard (marine) Richard (marine)	
-			House and the second second	Anna Conne Anna Conne Conte anna Con	
1		Hardward Constants		tanin in case	

Choose your plan & enroll

		Final Plan Review	
	0	Process probably and included physics, 60 pairs whether any Red.	
e	2	Online submittely	And Andrew
Q	40	And a second sec	
C interes		Performini .	
ð 114		Second Se	and the second
d terminer	.0		
a (1997)*		1.64	
		Plan selection is final	

- If you've chosen an Easy Enroll plan, you may need to answer some insurance carrier-specific questions. These are required for completing the specific carrier application.
- Make sure to follow all of the prompts and instructions in the platform.
- *If choosing a Self-Enroll plan, remember to complete your purchase on the carrier's site or an exchange and return to the HRA Hub platform to acknowledge you have purchased your self-enroll plan or upload your proof of coverage.



If you have started shopping and have questions about certain plans or need help determining the best plan for you, <u>schedule a call</u> with an Enrollment Specialist!

